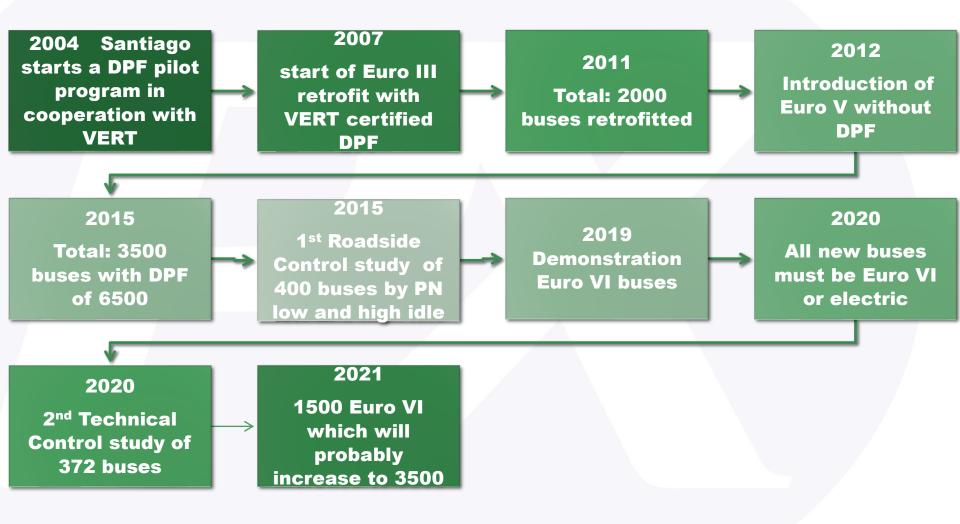
VERT-NPTI Focus 7.July 2021 – Webconference

Technical Inspection of Public Transport Buses with DPF in Santiago de Chile

Robert Fraser/ Vert Latin America Nicolas Fraser Matias Ramirez



DPFs in Santiago de Chile



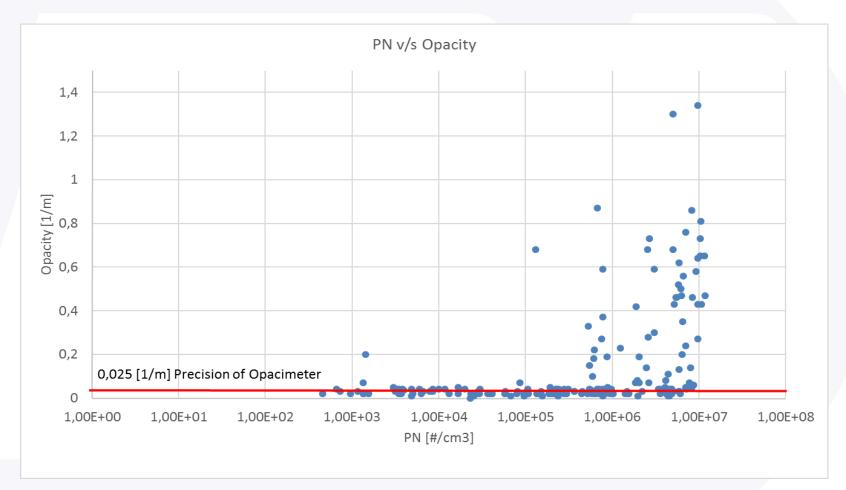


1st Roadside Technical Control

- PN random roadside measurements of 400 buses, at end of pipe.
- Using NPET-TSI
- Goal: implement solid PN measurement for inspection.

Reinoso ETH 2016

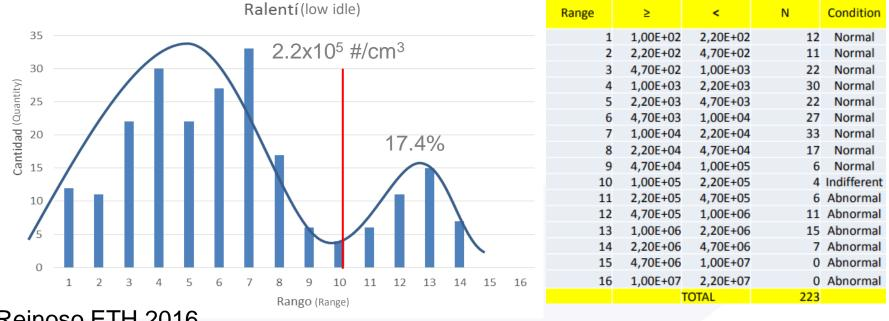
1st Roadside Technical Control: PN v/s Opacity at Free acceleration



Reinoso ETH 2016

1st Roadside Technical Control: End of pipe PN Limit to detect Abnormal Emissions

- Separation in bimodal structure (normal and abnormal), clearest for low idle.
- Low Idle speed is easier to implement in road side control (no driver or **RPM** electronic control interferences)
- Bimodal structure determines limit of 2.2x10E+5 [#/cm³] as threshold.



Reinoso ETH 2016



2nd Campaign to Measure Nanoparticles in 372 buses - 2020:

Objetive: Obtain data on DPF condition on buses in the Transantiago System

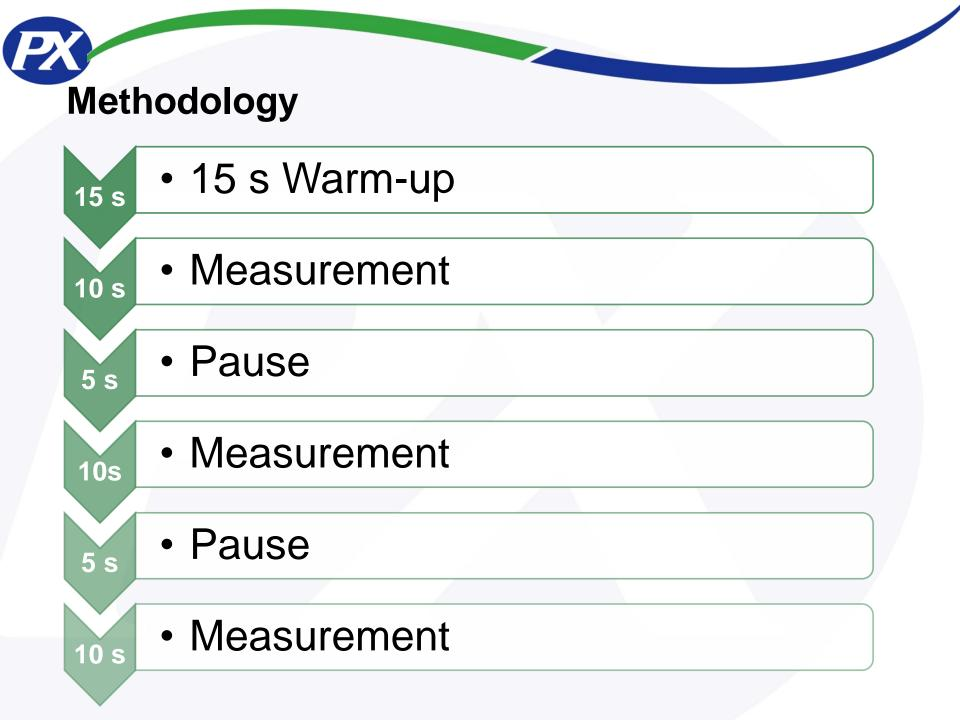
- Criteria and methodologies used in:
 - Switzerland
 - Netherlands
 - Chile
- Support of :
 - Ministerio del Medio Ambiente
 - Ministerio de Transportes y Telecomunicaciones
- Used NPET provided by TSI



Ministerio de Transportes y



- Protocol recommended by Federal Office for the Environment Switzerland (FOEN)
- PN measurement at low-idle
- 15+ cm into the exhaust line.
- 55 seconds

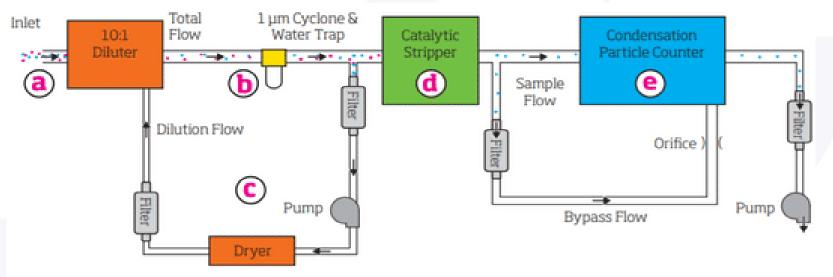




Measurement method

- Measurements were made with the TSI NPET HC instrument
- METAS 2014 certification
- Solid-particle number concentration measurement range to 100,000,000 particles/cm^3

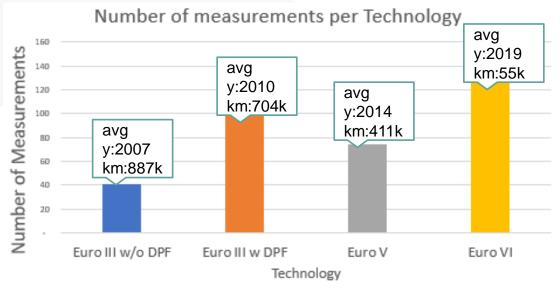




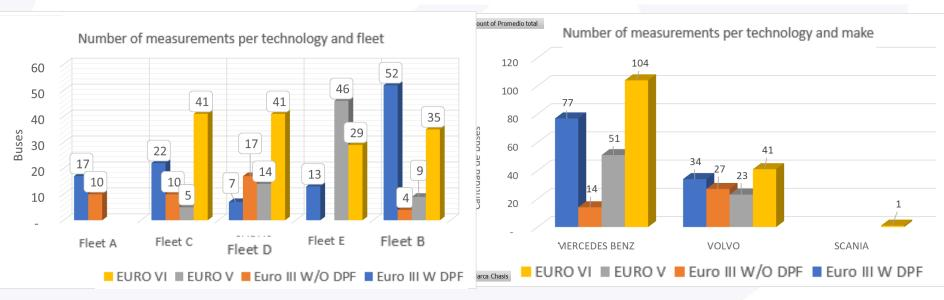
Measurements

• 372 buses

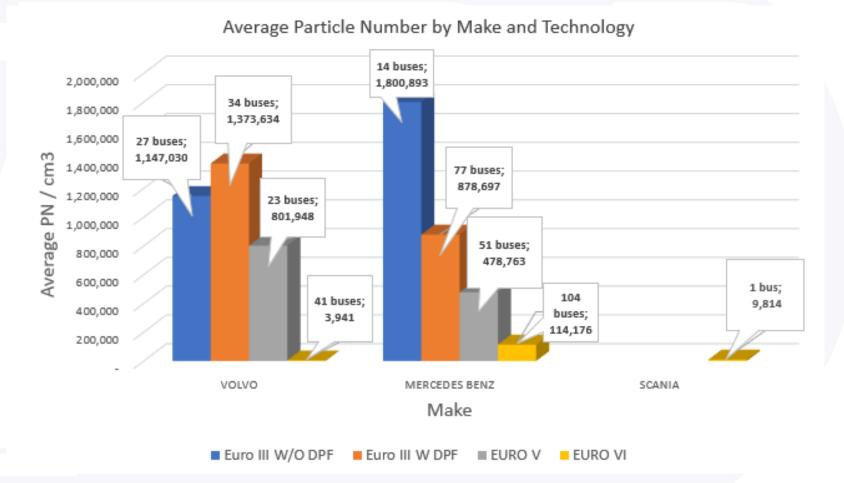
- 5 fleet companies.
- Euro III with DPF
- Euro III without DPF
- Euro V (without DPF)
- Euro VI



■ Euro III w/o DPF ■ Euro III w DPF ■ Euro V

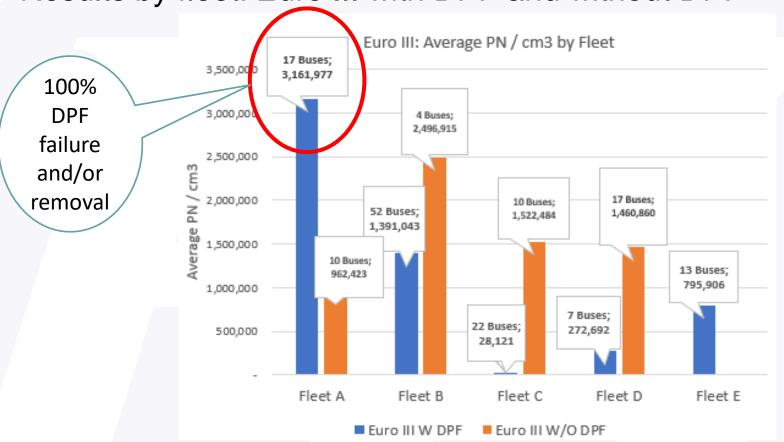


Results by Make: Emission technologies



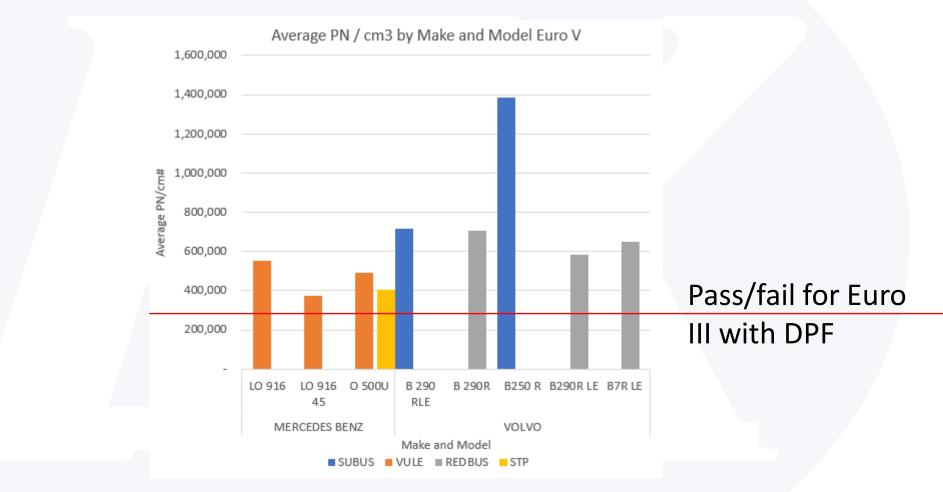
High degree of DPF deterioration, failure or removal

Results Results by fleet: Euro III with DPF and without DPF



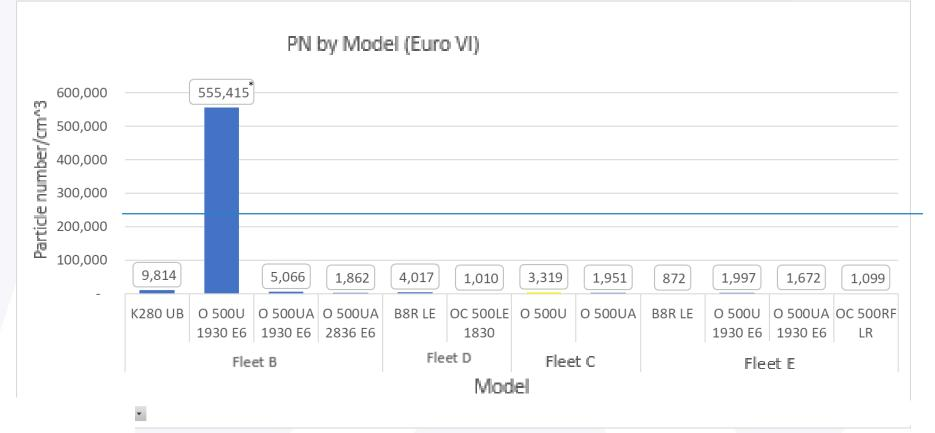
DPFs reduce significantly the particle numbers but maintenance is required to ensure optimal performance. The fleets with best maintenance have the lowest emissions

Results by fleet: Euro V (without DPF)



100% of Euro V buses without DPF fail the 250.000 PN/cm³ criteria

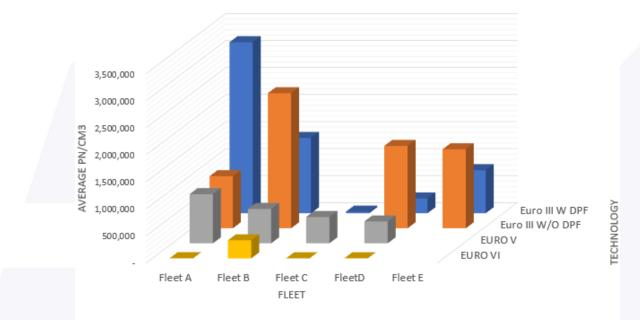
Results by fleet: Euro VI (143 2019-buses and 3 2017-buses)



A single O-500U 1930 marked over 10.000.000 PN/cm^3. This value is associated to poor maintenance and increased average 99+% of new Euro VI buses approve pass/fail criteria

Results overview: Fleet and PN by technology

Average PN/cm3 by technology and fleet



EURO VI ■ EURO V ■ Euro III W/O DPF ■ Euro III W DPF

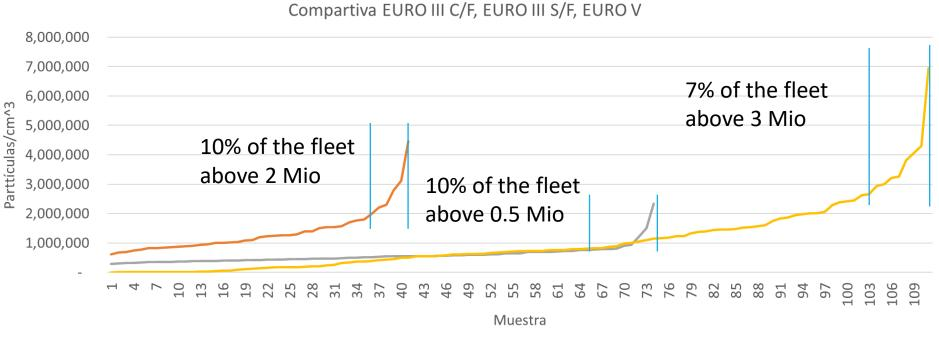
Well mantained Euro III buses with a DPF have lower PN emissions than Euro

The new Euro VI buses have the lowest emissions. Maintenance is very important. The higher emitters have poor maintenance



General comparison of EURO III with DPF, EURO III without DPF and EURO V technologies from lowest to highest for each technology

Euro VI not because all but one were <15000 PN/cm³



—EURO III S/f —Euro V —EURO III C/F

The dirty tail: Every fleet has about 10% of very high polluters 30% of Euro III with DPF would fail PN Criteria

Conclusions

- EURO VI is the most efficient technology currently used to reduce particulate matter emissions
- In 4 out of 5 fleets analysed, the particulate filter in Euro III technology helps to reduce the amount of PN.
- Importance of roadside emission control: Enforcement authorities should be equiped with instruments to test vehicles that are high polluting.
- The new instruments presented at this conference seem perfectly suited for this purpose.

Conclusions

- On the basis of the pass/fail level set by Switzerland of 250,000 PN/cm³ for
 - EURO VI, 99% of the fleet would pass.
 - EURO V, 100% of the buses would not pass.
 - EURO III w/o DPF, 100% of the fleet would not pass.
 - EURO III w DPF, 30% of the fleet would still pass after 10+ years of operation.
- Taking into account DPFs and buses in good codition, EURO III with a DPF is 77% more efficient than EURO V (Without a DPF)

Conclusions

- Maintenance is very important
 - Maintenance includes periodic technical control by number count
- To improve overall emissions, the priority should be to eliminate "the dirty tail.
 - Maintenance becomes more important than technology

Bibliography

Federal Office for the Environment FOEN Air Pollution Control and Chemicals Division (2017). *Particulate number measurement in Switzerland*. fact sheet FOEN. Suiza, pp.1 -2.

The Federal Department of Justice and Police (2012). Ordinance of the FDJP on Exhaust Gas Analysers (VAMV). SR 0.946.526.81. Suiza, pp.1-9.

Federal Office for the Environment FOEN Air Pollution Control and Chemicals Division 1 (2020). *Construction Guideline Air*. Suiza: O195-0402 / KS, pp.1 - 3.

Zuidgeest, L. (2019). Phased introduction of a particle test for DPFs in the Netherlands.

Air Pollution Control and Chemicals Division (2018). *PTI by PN for Construction Machinery*. Suiza: Simone Krähenbühl, pp.1 - 21.

The Santiago de Chile Diesel Particle Filter Program for Buses of Public Urban Transport: Model Case for Cities of Emerging Countries and Success Story of the Swiss-Chilean Cooperation. Swiss Agency for Development and cooperation SDC and Ministerio del Medio Ambiente, Chile



Thank you

admin@purexhaust.com nicolas.fraser.v@gmail.com